Goldman Asset Management

STRATEGIC ADVISORY SOLUTIONS

Market Pulse

Macro Views

Policy: 2025 may be a year of major policy movement directly influencing macro and market conditions. Tariffs announcement by President Trump and the retaliatory response from affected countries might create headwinds for global growth and disinflation. While Europe is reacting to developments in the US with plans to drive investment, political instability in France and a likely leadership transition in Germany create an uncertain outlook.

Growth Divergence: The US economy is in the sweet spot of healthy growth and gradual disinflation, supported by solid consumer spending and increased private investment. However, Euro area growth may be challenged due to trade uncertainty, contracting manufacturing sector and rising Chinese competition.

Monetary: Despite varied progress in reducing inflation globally, all G10 central banks (ex-BoJ) are expected to ease rates in 2025, albeit with highly variable trajectories. GIR expects the Fed to deliver two 25bp cuts this year, in June and December, and the ECB to deliver sequential 25bp cuts until the policy rate reaches 1.75% in July 2025, although faster and deeper cuts are possible if growth turns out weaker than we project.

Market Views

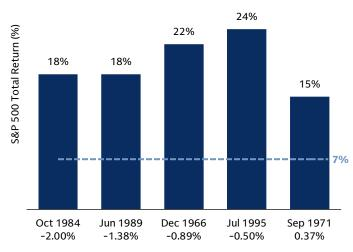
Global Equities: We believe US equities will continue to perform driven by strong earnings prospects and easier monetary policy. However, volatility may stay elevated in the short term as investors assess the sustainability of Al investments. In Euro area, political and trade uncertainty along with tepid growth prospects might limit further equity gain. Elsewhere, EM equities continue to be challenged by a strong US dollar and high trade uncertainty.

Rates: We expect major central banks (ex-Japan) to ease policy by more than what is currently priced. That said, longer-duration rates may face continued pressures on the back of resilient US growth, sticky last mile inflation, and fiscal concerns. We continue to expect higher term premia and steeper yield curves in this cycle.

Global Credit: In DM, we believe US carry is secure but see more value in Euro markets given less constrained valuation and improving investors' sentiment. We see opportunities in EM despite Trump risk; in particular, we like Latin America given high carry and value combined with low sensitivity to China risk.

Chart of the Month

---- Return So Far Since the First Fed Cut in Sep 2024



First Fed Cut Date and Fed Funds Rate Change in the Next Year (%)

Asset Class Forecasts

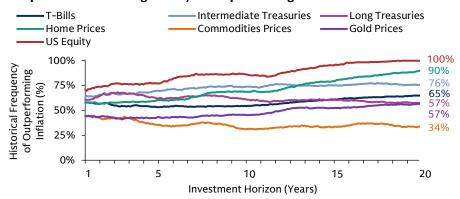
	Current	3m	12m	% Δ to 12m
Equities				
S&P 500 (\$)	6,041	6,100	6,500	7.6
STOXX Europe (€)	540	520	540	0.1
MSCI Asia-Pacific Ex-Japan (\$)	577	575	620	7.5
TOPIX (¥)	2,789	3,000	3,100	11.2
Rates				
10-Year Treasury	4.50	4.40	4.40	-18 bp
10-Year Bond	2.50	2.10	1.90	-54 bp
10-Year JGB	1.20	1.30	1.60	39 bp
Currencies				
Euro (€/\$)	1.04	1.00	0.97	-6.7
Pound (£/\$)	1.24	1.23	1.20	-3.6
Yen (\$/¥)	155	160	162	4.6
Real Assets				
Brent Crude Oil (\$/bbl)	76.80	80	76	-1.0
London Gold (\$/troy oz)	2,810	2,700	2,930	4.3

Source: MSCI, Goldman Sachs Global Investment Research, Goldman Sachs Investment Strategy Group and Goldman Sachs Asset Management. As of February 3, 2025. "We/Our" refers to Goldman Sachs Asset Management. The macro and market views expressed may differ from those of GIR and other divisions of Goldman Sachs and its affiliates. See page 3 for additional disclosures. The economic and market forecasts presented herein are for informational purposes as of the date of this document. There can be no assurance that the forecasts will be achieved. **Past performance does not predict future returns and does not guarantee future results, which may vary.**

The Last Mile

Inflation normalization is proving slow as both the magnitude and velocity of improvement diminish. Structural factors and tariff uncertainty will make the data in 2025 noisy. While the post-COVID inflation spike has largely subsided, concerns over positive data surprises, tariffs, immigration curbs, and debt sustainability may fuel concerns of renewed medium-term US inflation and keep rates higher for longer. We see opportunities for investors to hedge these risks through US equities, real estate, and private infrastructure.

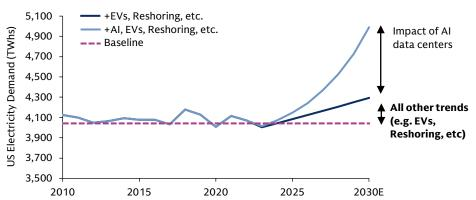
US Equities Have A Strong History of Outperforming Inflation



Source: GS Investment Strategy Group and Goldman Sachs Asset Management. As of 3Q 2024.

Commodities are often perceived as a good inflation hedge, though equities have been a more effective and reliable protection over time. Stocks have demonstrated a higher frequency of outperforming inflation across all investment horizons. Commodities tend to hedge inflation as central banks tighten and real rates rise. This has already occurred. We believe the more effecting strategy going forward would be to hold positions that can pass through costs and benefit from stable economic growth.

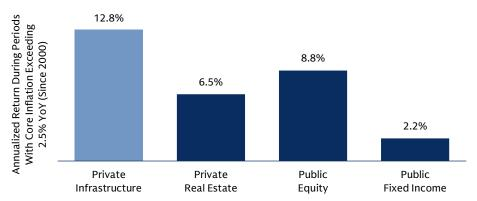
More Data, More Power



Source: IEA, EuroStat, and British Department for Business - Energy & Industrial Strategy and Goldman Sachs Asset Management. As of December 31, 2022.

We maintain our view that significant investment in private infrastructure and real estate should come as a byproduct of the surge in data center demand, driven by the rise in cloud computing and Al. It is also evident that power consumption outside of Al growth is similarly at an important inflection point. We view real estate debt as a way to capitalize on these trends while potentially hedging against sticky inflation and higher rates, mainly due to the asset class's floating rate structure and shorter duration leases.

Infrastructure Shines When Inflation Overshoots



Source: EDHEC Infra300, NFI-ODCE, S&P500, Bloomberg Barclays, BLS and Goldman Sachs Asset Management Goldman Sachs Asset Management. As of September 30, 2024.

Furthermore, in a world of elevated inflation and greater macro uncertainty, we see infrastructure as another attractive diversifier as infrastructure businesses tend to be more resilient through economic cycles and higher inflationary periods, as seen through the asset class's outperformance during periods of high inflation since 2000. This, coupled with trends such as increased defense spending, Al innovation, and the push for decarbonization, should act as a major tailwind for the asset class, in our view.

"We/Our" refers to Goldman Sachs Asset Management. The economic and market forecasts presented herein are for informational purposes as of the date of this document. There is no guarantee that objectives will be met. There can be no assurance that forecasts will be achieved. Please see additional disclosures at the end of this document. **Past performance does not predict future returns and does not guarantee future results, which may vary.**

IMPORTANT INFORMATION

- 1. Chart Source: Goldman Sachs Investment Strategy Group and Goldman Sachs Asset Management. As of February 3, 2025. Chart shows S&P 500 performance following the first cut in prior Fed cutting cycles, in addition to the total amount of cuts/hikes issued by the Fed in each specific period. Past performance does not predict future returns and does not guarantee future results, which may vary.
- 2. Asset Class Forecasts: Price targets of major asset classes are provided by Goldman Sachs Global Investment Research. Source: "Markets are moving from tech to tariffs" February 3, 2025.

Page 1 Definitions

G10 refers to the Group of Ten

Fed refers to Federal Reserve

Bp refers to basis points

ECB refers to European Central Bank

DM refers to Developed Markets

EM refers to Emerging Markets

GIR refers to Goldman Sachs Global Investment Research

Page 2 Definitions

Al refers to Artificial Intelligence

EV refers to Electric Vehicle

Page 2 Notes

Top Section Notes: Chart shows the frequency of different asset classes outperforming inflation since 1926. Asset class performance is measured against headline consumer price inflation. T-Bills refers to Ibbotson US 3M T-Bills / Barclays Capital US 1-3M T-Bills; Intermediate Treasuries refers to Ibbotson US Intermediate Treasuries; Long Treasuries refers to Ibbotson US Long Treasuries / Barclays Capital US Intermediate Treasuries; Long Treasuries refers to Ibbotson US Long Treasuries / Barclays Capital US Long Treasuries; Real Estate Prices refers to Robert Shiller Nominal Price Index / S&P/Case-Shiller National Home Price Index; Commodities Prices refers to the Economist Industrial Commodity Price Index / CRB Spot Price Index / S&P/GSCI Commodity Spot Returns; Gold Prices refers to Bloomberg Gold Spot, S&P/GSCI Gold Spot Returns; US Equity refers to Ibbotson US Large Cap, S&P 500.

Middle Section Notes: Chart shows forward US electricity demand expectations while accounting for trends such as the impact of AI data centers, EVs, Reshoring, etc.

Bottom Section Notes: Chart shows performance of different public and private asset classes during periods with core inflation greater than 2.5% since 2000. Starting from April 2000 due to data availability for private infrastructure.

Past Performance

	EDHEC Infra300	NFI-ODCE	S&P500	Bloomberg Barclays US Agg	•	Barclays US Intermediate Treasuries	Barclays US Long Treasuries	Case-Shiller Home Price Index	CRB Index	Gold
Dec-2023 - Dec-2024	6.8%	-3.2%	20.7%	4.5%	6.6%	-2.4%	-9.8%	7.7%	5.1%	27.2%
Dec-2022 - Dec-2023	13.1%	-13.4%	24.7%	5.7%	-1.6%	1.1%	0.0%	8.3%	-8.0%	13.1%
Dec-2021 - Dec-2022	8.6%	6.8%	-18.0%	-13.5%	1.4%	-11.9%	-31.1%	7.4%	-4.1%	-0.3%
Dec-2020 - Dec-2021	15.4%	19.6%	26.3%	-1.5%	7.4%	-3.1%	-6.6%	13.4%	30.3%	-3.6%
Dec-2019 - Dec-2020	-1.6%	0.4%	22.0%	7.3%	-7.5%	6.9%	16.1%	10.4%	10.5%	25.1%

The currency perspective is USD.

Past performance does not predict future returns and does not guarantee future results, which may vary.

RISK CONSIDERATIONS

Equity securities are more volatile than bonds and subject to greater risks. Foreign and emerging markets investments may be more volatile and less liquid than investments in US securities and are subject to the risks of currency fluctuations and adverse economic or political developments. Investments in commodities may be affected by changes in overall market movements, commodity index volatility, changes in interest rates or factors affecting a particular industry or commodity. The currency market affords investors a substantial degree of leverage. This leverage presents the potential for substantial profits but also entails a high degree of risk including the risk that losses may be similarly substantial. Currency fluctuations will also affect the value of an investment.

Investments in fixed income securities are subject to the risks associated with debt securities generally, including credit, liquidity, interest rate, prepayment and extension risk. Bond prices fluctuate inversely to changes in interest rates. Therefore, a general rise in interest rates can result in the decline in the bond's price. The value of securities with variable and floating interest rates are generally less sensitive to interest rate changes than securities with fixed interest rates. Variable and floating rate securities may decline in value if interest rates do not move as expected. Conversely, variable and floating rate securities will not generally rise in value if market interest rates decline. Credit risk is the risk that an issuer will default on payments of interest and principal. Credit risk is higher when investing in high yield bonds, also known as junk bonds. Prepayment risk is the risk that the issuer of a security may pay off principal more quickly than originally anticipated. Extension risk is the risk that the issuer of a security may pay off principal more slowly than originally anticipated. All fixed income investments may be worth less than their original cost upon redemption or maturity.

International securities may be more volatile and less liquid and are subject to the risks of adverse economic or political developments. International securities are subject to greater risk of loss as a result of, but not limited to, the following: inadequate regulations, volatile securities markets, adverse exchange rates, and social, political, military, regulatory, economic or environmental developments, or natural disasters.

When interest rates increase, fixed income securities will generally decline in value. Fluctuations in interest rates may also affect the yield and liquidity of fixed income securities.

Emerging markets investments may be less liquid and are subject to greater risk than developed market investments as a result of, but not limited to, the following: inadequate regulations, volatile securities markets, adverse exchange rates, and social, political, military, regulatory, economic or environmental developments, or natural disasters.

Commodities greater volatility than investments in traditional securities. Investments in commodities may be affected by changes in overall market movements, changes in interest rates, or factors affecting a particular industry or commodity. Commodities are also subject to social, political, military, regulatory, economic, environmental or natural disaster risks.

The risk of foreign currency exchange rate fluctuations may cause the value of securities denominated in such foreign currency to decline in value. Currency exchange rates may fluctuate significantly over short periods of time. These risks may be more pronounced for investments in securities of issuers located in, or otherwise economically tied to, emerging countries. If applicable, investment techniques used to attempt to reduce the risk of currency movements (hedging), may not be effective. Hedging also involves additional risks associated with derivatives.

Diversification does not protect an investor from market risk and does not ensure a profit.

Capital is at risk.

GENERAL DISCLOSURES

This information discusses general market activity, industry or sector trends, or other broad-based economic, market or political conditions and should not be construed as research or investment advice. This material has been prepared by Goldman Sachs Asset Management and is not financial research nor a product of Goldman Sachs Global Investment Research (GIR). It was not prepared in compliance with applicable provisions of law designed to promote the independence of financial analysis and is not subject to a prohibition on trading following the distribution of financial research. The views and opinions expressed may differ from those of Goldman Sachs Global Investment Research or other departments or divisions of Goldman Sachs and its affiliates. Investors are urged to consult with their financial advisors before buying or selling any securities. This information may not be current and Goldman Sachs Asset Management has no obligation to provide any updates or changes.

Asia excluding Japan: Please note that neither Goldman Sachs Asset Management (Hong Kong) Limited ("GSAMHK") or Goldman Sachs Asset Management (Singapore) Pte. Ltd. (Company Number: 201329851H) ("GSAMS") nor any other entities involved in the Goldman Sachs Asset Management business that provide this material and information maintain any licenses, authorizations or registrations in Asia (other than Japan), except that it conducts businesses (subject to applicable local regulations) in and from the following jurisdictions: Hong Kong, Singapore, India and China. This material has been issued for use in or from Hong Kong by Goldman Sachs Asset Management (Hong Kong) Limited and in or from Singapore by Goldman Sachs Asset Management (Singapore) Pte. Ltd. (Company Number: 201329851H).

Australia: This material is distributed by Goldman Sachs Asset Management Australia Pty Ltd ABN 41 006 099 681, AFSL 228948 ('GSAMA') and is intended for viewing only by wholesale clients for the purposes of section 761G of the Corporations Act 2001 (Cth). This document may not be distributed to retail clients in Australia (as that term is defined in the Corporations Act 2001 (Cth)) or to the general public. This document may not be reproduced or distributed to any person without the prior consent of GSAMA. To the extent that this document contains any statement which may be considered to be financial product advice in Australia under the Corporations Act 2001 (Cth), that advice is intended to be given to the intended recipient of this document only, being a wholesale client for the purposes of the Corporations Act 2001 (Cth). Any advice provided in this document is provided by either of the following entities. They are exempt from the requirement to hold an Australian financial services licence under the Corporations Act of Australia and therefore do not hold any Australian Financial Services Licences, and are regulated under their respective laws applicable to their jurisdictions, which differ from Australian laws. Any financial services given to any person by these entities by distributing this document in Australia are provided to such persons pursuant to the respective ASIC Class Orders and ASIC Instrument mentioned below.

- * Goldman Sachs Asset Management, LP (GSAMLP), Goldman Sachs & Co. LLC (GSCo), pursuant ASIC Class Order 03/1100; regulated by the US Securities and Exchange Commission under US laws.
- * Goldman Sachs Asset Management International (GSAMI), Goldman Sachs International (GSI), pursuant to ASIC Class Order 03/1099; regulated by the Financial Conduct Authority; GSI is also authorized by the Prudential Regulation Authority, and both entities are under UK laws.
- * Goldman Sachs Asset Management (Singapore) Pte. Ltd. (GSAMS), pursuant to ASIC Class Order 03/1102; regulated by the Monetary Authority of Singapore under Singaporean laws
- * Goldman Sachs Asset Management (Hong Kong) Limited (GSAMHK), pursuant to ASIC Class Order 03/1103 and Goldman Sachs (Asia) LLC (GSALLC), pursuant to ASIC Instrument 04/0250; regulated by the Securities and Futures Commission of Hong Kong under Hong Kong laws

No offer to acquire any interest in a fund or a financial product is being made to you in this document. If the interests or financial products do become available in the future, the offer may be arranged by GSAMA in accordance with section 911A(2)(b) of the Corporations Act. GSAMA holds Australian Financial Services Licence No. 228948. Any offer will only be made in circumstances where disclosure is not required under Part 6D.2 of the Corporations Act or a product disclosure statement is not required to be given under Part 7.9 of the Corporations Act (as relevant).

Bahrain: This material has not been reviewed by the Central Bank of Bahrain (CBB) and the CBB takes no responsibility for the accuracy of the statements or the information contained herein, or for the performance of the securities or related investment, nor shall the CBB have any liability to any person for damage or loss resulting from reliance on any statement or information contained herein. This material will not be issued, passed to, or made available to the public generally.

Canada: This document has been communicated in Canada by GSAM LP, which is registered as a portfolio manager under securities legislation in all provinces of Canada and as a commodity trading manager under the commodity futures legislation of Ontario and as a derivatives adviser under the derivatives legislation of Quebec. GSAM LP is not registered to provide investment advisory or portfolio management services in respect of exchange-

traded futures or options contracts in Manitoba and is not offering to provide such investment advisory or portfolio management services in Manitoba by delivery of this material.

Columbia: Esta presentación no tiene el propósito o el efecto de iniciar, directa o indirectamente, la adquisición de un producto a prestación de un servicio por parte de Goldman Sachs Asset Management a residentes colombianos. Los productos y/o servicios de Goldman Sachs Asset Management no podrán ser ofrecidos ni promocionados en Colombia o a residentes Colombianos a menos que dicha oferta y promoción se lleve a cabo en cumplimiento del Decreto 2555 de 2010 y las otras reglas y regulaciones aplicables en materia de promoción de productos y/o servicios financieros y /o del mercado de valores en Colombia o a residentes colombianos. Al recibir esta presentación, y en caso que se decida contactar a Goldman Sachs Asset Management, cada destinatario residente en Colombia reconoce y acepta que ha contactado a Goldman Sachs Asset Management por su propia iniciativa y no como resultado de cualquier promoción o publicidad por parte de Goldman Sachs Asset Management o cualquiera de sus agentes o representantes. Los residentes colombianos reconocen que (1) la recepción de esta presentación no constituye una solicitud de los productos y/o servicios de Goldman Sachs Asset Management, y (2) que no están recibiendo ninguna oferta o promoción directa o indirecta de productos y/o servicios financieros y/o del mercado de valores por parte de Goldman Sachs Asset Management. Esta presentación es estrictamente privada y confidencial, y no podrá ser reproducida o utilizada para cualquier propósito diferente a la evaluación de una inversión potencial en los productos de Goldman Sachs Asset Management o la contratación de sus servicios por parte del destinatario de esta presentación, no podrá ser proporcionada a una persona diferente del destinatario de esta presentación."

European Economic Area (EEA): This financial promotion is provided by Goldman Sachs Asset Management B.V. This marketing communication is disseminated by Goldman Sachs Asset Management B.V., including through its branches ("GSAM BV"). GSAM BV is authorised and regulated by the Dutch Authority for the Financial Markets (Autoriteit Financiële Markten, Vijzelgracht 50, 1017 HS Amsterdam, The Netherlands) as an alternative investment fund manager ("AIFM") as well as a manager of undertakings for collective investment in transferable securities ("UCITS"). Under its licence as an AIFM, the Manager is authorized to provide the investment services of (i) reception and transmission of orders in financial instruments; (ii) portfolio management; and (iii) investment advice. Under its licence as a manager of UCITS, the Manager is authorized to provide the investment services of (i) portfolio management; and (ii) investment advice. Information about investor rights and collective redress mechanisms are available on www.gsam.com/responsible-investing (section Policies & Governance). Capital is at risk. Any claims arising out of or in connection with the terms and conditions of this disclaimer are governed by Dutch law.In the European Union, this material has been approved by either Goldman Sachs Asset Management Funds Services Limited, which is regulated by the Central Bank of Ireland or Goldman Sachs Asset Management B.V, which is regulated by The Netherlands Authority for the Financial Markets (AFM).

France: FOR PROFESSIONAL USE ONLY (WITHIN THE MEANING OF THE MIFID DIRECTIVE) - NOT FOR PUBLIC DISTRIBUTION. THIS DOCUMENT IS PROVIDED FOR SPECIFIC INFORMATION PURPOSES ONLY IN ORDER TO ENABLE THE RECIPIENT TO ASSESS THE FINANCIAL CHARACTERISTICS OF THE CONCERNED FINANCIAL INSTRUMENT(S) AS PROVIDED FOR IN ARTICLE L. 533-13-1, I, 2° OF THE FRENCH MONETARY AND FINANCIAL CODE AND DOES NOT CONSTITUTE AND MAY NOT BE USED AS MARKETING MATERIAL FOR INVESTORS OR POTENTIAL INVESTORS IN FRANCE.

Israel: This document has not been, and will not be, registered with or reviewed or approved by the Israel Securities Authority (ISA"). It is not for general circulation in Israel and may not be reproduced or used for any other purpose. Goldman Sachs Asset Management International is not licensed to provide investment advisory or management services in Israel.

Japan: This material has been issued or approved in Japan for the use of professional investors defined in Article 2 paragraph (31) of the Financial Instruments and Exchange Law ("FIEL"). Also, Any description regarding investment strategies on collective investment scheme under Article 2 paragraph (2) item 5 or item 6 of FIEL has been approved only for Qualified Institutional Investors defined in Article 10 of Cabinet Office Ordinance of Definitions under Article 2 of FIEL.

Kuwait: This material has not been approved for distribution in the State of Kuwait by the Ministry of Commerce and Industry or the Central Bank of Kuwait or any other relevant Kuwaiti government agency. The distribution of this material is, therefore, restricted in accordance with law no. 31 of 1990 and law no. 7 of 2010, as amended. No private or public offering of securities is being made in the State of Kuwait, and no agreement relating to the sale of any securities will be concluded in the State of Kuwait. No marketing, solicitation or inducement activities are being used to offer or market securities in the State of Kuwait.

Oman: The Capital Market Authority of the Sultanate of Oman (the "CMA") is not liable for the correctness or adequacy of information provided in this document or for identifying whether or not the services contemplated within this document are appropriate investment for a potential investor. The CMA shall also not be liable for any damage or loss resulting from reliance placed on the document.

Qatar: This document has not been, and will not be, registered with or reviewed or approved by the Qatar Financial Markets Authority, the Qatar Financial Centre Regulatory Authority or Qatar Central Bank and may not be publicly distributed. It is not for general circulation in the State of Qatar and may not be reproduced or used for any other purpose.

Saudi Arabia: The Capital Market Authority does not make any representation as to the accuracy or completeness of this document, and expressly disclaims any liability whatsoever for any loss arising from, or incurred in reliance upon, any part of this document. If you do not understand the contents of this document you should consult an authorised financial adviser.

South Africa: Goldman Sachs Asset Management International is authorised by the Financial Services Board of South Africa as a financial services provider.

Switzerland: For Qualified Investor use only – Not for distribution to general public. This is marketing material. This document is provided to you by Goldman Sachs Asset Management Schweiz Gmbh. Any future contractual relationships will be entered into with affiliates of Goldman Sachs Asset Management Schweiz Gmbh, which are domiciled outside of Switzerland. We would like to remind you that foreign (Non-Swiss) legal and regulatory systems may not provide the same level of protection in relation to client confidentiality and data protection as offered to you by Swiss law.

UAE: This document has not been approved by or filed with the Central Bank of the United Arab Emirates or the Securities and Commodities Authority. If you do not understand the contents of this document, you should consult with a financial advisor.

United Kingdom: In the United Kingdom, this material is a financial promotion and has been approved by Goldman Sachs Asset Management International, which is authorized and regulated in the United Kingdom by the Financial Conduct Authority.

This material is provided at your request for informational purposes only. It is not an offer or solicitation to buy or sell any securities.

 $Goldman \, Sachs \, Asset \, Management \, leverages \, the \, resources \, of \, Goldman \, Sachs \, \& \, Co. \, LLC \, subject \, to \, legal, \, internal \, and \, regulatory \, restrictions.$

This material is provided at your request solely for your use.

Index Benchmarks

The **S&P 500 Index** is the Standard & Poor's 500 Composite Stock Prices Index of 500 stocks, an unmanaged index of common stock prices. The index figures do not reflect any deduction for fees, expenses or taxes. It is not possible to invest directly in an unmanaged index.

The STOXX Europe 600 Index is derived from the STOXX Europe Total Market Index (TMI) and is a subset of the STOXX Global 1800 Index. With a fixed number of 600 components, the STOXX Europe 600 Index represents large, mid and small capitalization companies across 18 countries of the European region.

The Japan TOPIX Index is a capitalization-weighted index of the largest companies and corporations that are found in the First Section of the Tokyo Stock Exchange.

The MSCI AC Asia ex Japan Index captures large and mid cap representation across 2 of 3 DM countries (excluding Japan) and 8 EM countries in Asia. Indices are unmanaged. The figures for the index reflect the reinvestment of all income or dividends, as applicable, but do not reflect the deduction of any fees or expenses which would reduce returns. Investors cannot invest directly in indices.

The indices referenced herein have been selected because they are well known, easily recognized by investors, and reflect those indices that the Investment Manager believes, in part based on industry practice, provide a suitable benchmark against which to evaluate the investment or broader market described herein. The exclusion of "failed" or closed hedge funds may mean that each index overstates the performance of hedge funds generally.

Any reference to a specific company or security does not constitute a recommendation to buy, sell, hold or directly invest in the company or its securities. It should not be assumed that investment decisions made in the future will be profitable or will equal the performance of the securities discussed in this document.

Neither MSCI nor any other party involved in or related to compiling, computing, or creating the MSCI data makes any express or implied warranties or representations with respect to such data (or the results to be obtained by the use thereof), and all such parties hereby expressly disclaim all warranties of originality, accuracy, completeness, merchantability, or fitness for a particular purpose with respect to any of such data. Without limiting any of the foregoing, in no event shall MSCI, any of its affiliates or any third party involved in or related to compiling, computing or creating the data have any liability for any direct, indirect, special, punitive, consequential or any other damages (including lost profits) even if notified of the possibility of such damages. No further distribution or dissemination of the MSCI data is permitted without MSCI's express written consent.

Views and opinions expressed are for informational purposes only and do not constitute a recommendation by Goldman Sachs Asset Management to buy, sell, or hold any security, including any Goldman Sachs product or service.

Although certain information has been obtained from sources believed to be reliable, we do not guarantee its accuracy, completeness or fairness. We have relied upon and assumed without independent verification, the accuracy and completeness of all information available from public sources.

Economic and market forecasts presented herein reflect a series of assumptions and judgments as of the date of this document and are subject to change without notice. These forecasts do not take into account the specific investment objectives, restrictions, tax and financial situation or other needs of any specific client. Actual data will vary and may not be reflected here. These forecasts are subject to high levels of uncertainty that may affect actual performance. Accordingly, these forecasts should be viewed as merely representative of a broad range of possible outcomes. These forecasts are estimated, based on assumptions, and are subject to significant revision and may change materially as economic and market conditions change. Goldman Sachs has no obligation to provide updates or changes to these forecasts. Case studies and examples are for illustrative purposes only.

THIS MATERIAL DOES NOT CONSTITUTE AN OFFER OR SOLICITATION IN ANY JURISDICTION WHERE OR TO ANY PERSON TO WHOM IT WOULD BE UNAUTHORIZED OR UNI AWEUL TO DO SO.

Prospective investors should inform themselves as to any applicable legal requirements and taxation and exchange control regulations in the countries of their citizenship, residence or domicile which might be relevant.

This material is provided for educational purposes only and should not be construed as investment advice or an offer or solicitation to buy or sell securities.

Past performance does not guarantee future results, which may vary. The value of investments and the income derived from investments will fluctuate and can go down as well as up. A loss of principal may occur.

CONFIDENTIALITY

No part of this material may, without Goldman Sachs Asset Management's prior written consent, be (i) copied, photocopied or duplicated in any form, by any means, or (ii) distributed to any person that is not an employee, officer, director, or authorized agent of the recipient.

© 2025 Goldman Sachs. All rights reserved.

Compliance code: 408975-OTU-2195903

Date of First Use: February 4, 2025.

EMEA/ASIA/LATAM: 404001-TMPL-01/2025-2173651

For more information contact your Goldman Sachs sales representative.